keytheorems package

version 0.2.3

github.com/mbertucci47/keytheorems

Matthew Bertucci

January 7, 2025

Abstract

An expl3-implementation of a key-value interface to amsthm, implementing most of the functionality provided by thmtools. Several issues encountered with thmtools are avoided (see the README for a list) and a few new features are added.

Contents

1	Dependencies					
2	Global options 2.1 Compatibility options	2 2 2				
3	Defining theorems 3.1 Keys available to theorem environments	3 4 7 10				
4	Theorem styles 4.1 Keys also defined in thmtools	13 13 14				
5	Restating theorems 14					
6		15 16 17 18				
7	Theorem hooks 19					
8	Miscellaneous notes 8.1 beamer support	19 19 20				
	8.3 Support for font packages	20 20 20				

21

Index 22

1 Dependencies

The package depends on the aliascnt, amsthm, refcount, and translations packages. The tcolorbox^{P.11} and tcolorbox-no-titlebar^{P.12} keys require tcolorbox, and the numbered=unless-unique^{P.7} key requires the unique package. A LaTeX kernel no older than 2023-06-01 is required; if older than 2024-06-01, nameref is required.

2 Global options

```
\keytheoremset{\langle options \rangle}
```

Every key in this section can be given as an option to $\space{$\setminus$}$ usepackage or in $\space{$\setminus$}$ keytheoremset, with the exception that continues- $\space{$\setminus$}$ can only be used in the latter.

2.1 Compatibility options

```
overload (initially unset)
```

Redefines \newtheorem to internally use the keytheorems machinery. The syntax remains the same. This is automatically set by thmtools-compat.

```
thmtools-compat (initially unset)
```

For compatibility with thmtools syntax. For most documents,

```
\usepackage[thmtools-compat]{keytheorems}
```

should be a drop-in replacement for \usepackage{amsthm,thmtools}. The option defines the commands in the left column below. The right column lists the corresponding keytheorems replacement that should be used in new documents.

```
thmtools command
                                              keytheorems replacement
                                            \verb|\newkeytheorem||^{\rightarrow P.3}
              \declaretheorem
                                            \verb|\newkeytheoremstyle|^{\to\,P.\,13}
      \declaretheoremstyle
                                            \verb|\listofkeytheorems||^{\rightarrow P.\,15}
              \listoftheorems
                                            \mathsf{title}^{\to P.17} key
            \listtheoremname
 \addtotheorempreheadhook
\addtotheorempostheadhook
                                            \verb|\addtotheoremhook|^{\rightarrow\,P.\,19}
 \addtotheoremprefoothook
\addtotheorempostfoothook
                                            \mathsf{store}^{\to P.5} \ \mathrm{kev}
     restatable environment
                                            store*<sup>→P.5</sup> key
    restatable* environment
```

Also defined are the shaded and thmbox keys, implemented internally with tcolorbox rather than the shadethm and thmbox packages, respectively.

2.2 Other global options

```
auto-translate=true|false (default true, initially true)
```

If false, keytheorems does not automatically translate the title text used for $\$ listofkeytheorems $^{\to P.15}$ and the note produced by the continues $^{\to P.5}$ key. These texts can be manually customized with the title $^{\to P.17}$ and continues $^{\to P.3}$ keys, respectively.

The code used to typeset the note produced by the continues^{→P.5} key. If English or an unknown language is used, defaults to continuing from p.\,\pageref{#1}. Currently (likely inaccurate!) translations exist for several European languages.

```
qed-symbol=\langle symbol\rangle \qquad \qquad \text{(initially $\lozenge$openbox)}
```

Redefines \qed{symbol} to be $\langle symbol \rangle$.

```
restate-counters=\{\langle comma-list\ of\ counters \rangle\} (initially {equation})
```

Additional counters whose values are preserved when a theorem is restated. This key does not reset the list, so you don't need to include equation in $\langle comma-list \rangle$.

```
store-all (initially unset)
```

Tells keytheorems to grab the body of each theorem so it can later be printed with the print-body $^{\text{P.18}}$ option of \listofkeytheorems $^{\text{P.15}}$. Note that this means a theorem body *cannot* contain verbatim material.

```
store-sets-label (initially unset)
```

Defines the $\mathtt{store}^{\rightarrow P.5}$ key to also set $\mathtt{label}^{\rightarrow P.4}$, i.e. it makes $\mathtt{store}=\langle tag \rangle$ equivalent to $\mathtt{store}=\langle tag \rangle$, $\mathtt{label}=\langle tag \rangle$. Similarly for $\mathtt{store}*^{\rightarrow P.5}$.

3 Defining theorems

```
\newkeytheorem{\langle env \ name \rangle} [\langle options \rangle]
```

Defines a theorem environment $\langle env \ name \rangle$ which itself takes a few options (see subsection 3.1). You can also declare multiple theorems at once by replacing $\langle env \ name \rangle$ with a comma-list of names, e.g.

```
\mbox{\tt newkeytheorem\{theorem,lemma,proposition}[\langle options \rangle].}
```

By default, the theorem's printed name is a title-cased $\langle env \; name \rangle$. This can be changed with the name $^{\rightarrow P.7}$ key. All $\langle options \rangle$ are described in subsections 3.2 and 3.3.

```
% preamble
\newkeytheorem{theorem}

% document
\begin{theorem}
Some text
\end{theorem}
Theorem 1. Some text
```

Sometimes a package or class defines theorems that need to be overwritten by the user. For this case, keytheorems provides \renewkeytheorem which redefines $\langle env \; name \rangle$ or errors if it is not defined. For completeness, also provided are \renowledge \renowledge rorm and \declarekeytheorem. The former only defines $\langle env \; name \rangle$ if it is not already defined; the latter always overwrites $\langle env \; name \rangle$.

3.1 Keys available to theorem environments

As in amsthm, theorems can take an optional argument that contains a note or heading.

```
\begin{theorem} [some heading]
Some text
\end{theorem}
Theorem 2 (some heading). Some text
```

Alternatively, the optional argument may contain any of the following keys.

```
note = \langle text \rangle (initially unset)
```

Alias name. This is the key-value equivalent of the optional argument described above. This syntax, however, allows the argument to contain other keys.

```
\begin{theorem} [note=another heading]
Some more text
\end{theorem}
Theorem 3 (another heading). Some more text
```

```
short-note=\langle text \rangle (initially unset)
```

Alias short-name. This replaces the value of note when displayed in the list of theorems (\l istofkeytheorems $^{-P.15}$).

```
label = \langle label \ name \rangle  (initially unset)
```

This is the key-value equivalent of $\begin{theorem} \label{label name} \$

```
\begin{theorem}[label=foo]
Some text
\end{theorem}
\ref{foo}
Theorem 4. Some text
```

```
manual-num=\{\langle text \rangle\}  (initially unset)
```

Use this to override the printed number of a theorem. It is useful for making "starred" versions of other theorems, perhaps to represent a reformulated or more difficult version.

```
\begin{theorem} [manual-num=\ref*{foo}*]
A reformulated version of \zcref[S]{foo}.
\end{theorem}
\begin{theorem} [manual-num=\faRocket] % requires fontawesome5
Don't confuse your readers by changing the numbering without good
\(\to\) reason.
\end{theorem}
```

Theorem 4*. A reformulated version of Theorem 4.

Theorem \P . Don't confuse your readers by changing the numbering without good reason.

```
continues*=\langle label\ name \rangle
```

(initially unset)

Pick up a theorem where you left off. The theorem number remains the same. The printed text can be customized with the continues- $code^{\rightarrow P.3}$ option. The starred version also copies the theorem note, if it exists.

```
\begin{theorem} [continues=foo]
\dots and some more text.
\end{theorem}
Theorem 4 (continuing from p. 4). ...and some more text.
```

 $store*=\langle tag \rangle$ (initially unset)

Alias restate*. Stores the the theorem to be restated at any point in the document with \getkeytheorem \(^{P.14}\). With the starred version, counters and labels are taken from the copy called with \getkeytheorem, so in this case can only be restated once. This allows you, for example, to write all theorems and proofs in the appendix and call \getkeytheorem at the appropriate time mid-document. For the numbering to be correct, the unstarred key will need at most two runs and the starred key at most three runs.

```
\begin{theorem} [store=blub]
A theorem worth restating.
\end{theorem}
More brilliant mathematics.
\getkeytheorem{blub}
```

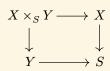
Theorem 5. A theorem worth restating.

More brilliant mathematics.

Theorem 5. A theorem worth restating.

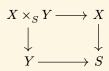
A theorem given this key *cannot* contain verbatim material or other unexpected catcodes such as a tikz-cd diagram. The latter issue can be averted with the ampersand-replacement key.

Lemma 6. Some commutative diagram:



...

Lemma 6. Some commutative diagram:



restate-keys= $\{\langle list \ of \ keys \rangle\}$

(initially unset)

Allows passing different keys to the restated theorem. At the moment this is only useful with the $note^{-P.4}$ key.

```
\begin{theorem} [
    store=rktest,
    note=ORIGINAL,
    restate-keys={note=RESTATED}]
Wow, yet another theorem.
\end{theorem}
\getkeytheorem{rktest}
Theorem 7 (ORIGINAL). Wow, yet another theorem.
Theorem 7 (RESTATED). Wow, yet another theorem.
```

listhack=true|false

(initially false)

Meant only to be used with the $break^{\rightarrow P.13}$ style key for a theorem starting with a list. Compare:

```
% preamble
\newkeytheoremstyle{breaksty}{break}
\newkeytheorem{observation}[style=breaksty]
% document
\begin{observation}
\begin{enumerate}
\item First item
\end{enumerate}
\end{observation}
\begin{observation}[listhack=true]
\begin{enumerate}
\item First item
\end{enumerate}
\end{observation}
Observation 1. 1. First item
Observation 2.
  1. First item
```

Note that the value **true** must be explicitly set so that **listhack** is not interpreted as the note text.

```
seq=\langle name \rangle (initially unset)
```

Adds the theorem to a custom sequence $\langle name \rangle$ that can then be listed with $\line P.18$ for more details.

3.2 Keys also defined in thmtools

These are the $\lceil \langle options \rangle \rceil$ available to \newkeytheorem. Except for name and style^{\rightarrow P.8}, each key below can also be used in \newkeytheoremstyle^{\rightarrow P.13}. For more description, see the thmtools package.

```
{\tt name=} \langle \textit{display name} \rangle \qquad \qquad (\text{initially title-cased } \langle \textit{env name} \rangle)
```

Aliases heading and title.

```
% preamble
\newkeytheorem{mythm} [name=Some Name]
% document
\begin{mythm}
Some text
\end{mythm}
Some Name 1. Some text
```

```
numbered=true|false|unless-unique (default true, initially true)
```

For compatibility with thmtools, also accepts the values yes, no, and unless unique.

```
% preamble
        \newkeytheorem{theorem*}[name=Theorem, numbered=false]
        % document
        \begin{theorem*}
        An unnumbered theorem.
        \end{theorem*}
        Theorem. An unnumbered theorem.
parent=\langle counter \rangle
                                                                            (initially unset)
    Aliases number within and within.
        \newkeytheorem{conjecture}[parent=section]
        % document
        \begin{conjecture}
        The first number is the section.
        \end{conjecture}
        Conjecture 3.1. The first number is the section.
                                                                            (initially unset)
sibling=\langle counter \rangle
    Aliases numberlike and sharenumber.
        % preamble
        \newkeytheorem{lemma}[sibling=theorem]
        % document
        \begin{lemma}
        This shares its counter with \texttt{theorem}.
        \end{lemma}
        Lemma 8. This shares its counter with theorem.
style=\langle style \ name \rangle
                                                                            (initially unset)
    Accepts any \langle style \ name \rangle defined by \newkeytheoremstyle ^{\rightarrow P.13}, as well as any of
    the predefined amsthm styles: plain, definition, and remark.
        % preamble
        \newkeytheorem{remark}[style=remark]
        % document
        \begin{remark}
        Some text
        \end{remark}
        Remark 1. Some text
preheadhook = \langle code \rangle
                                                                            (initially unset)
                                                                            (initially unset)
postheadhook = \langle code \rangle
prefoothook = \langle code \rangle
                                                                            (initially unset)
```

```
Details in section 7.
        % preamble
        \newkeytheorem{test}[
          preheadhook=PREHEAD,
          postheadhook=POSTHEAD,
          prefoothook=PREFOOT,
          postfoothook=POSTFOOT
        % document
        \begin{test}
        Some text
        \end{test}
        PREHEAD
        Test 1. POSTHEADSome text PREFOOT
            POSTFOOT
qed=\langle symbol \rangle
                                                       (default \qedsymbol, initially unset)
    Adds \langle symbol \rangle to the end of the theorem body. If no value is given, the symbol \square
    is used.
        % preamble
        \newkeytheorem{example}[qed]
        \newkeytheorem{solution} [qed=$\clubsuit$]
        % document
        \begin{example}
        Some text
        \end{example}
        \begin{solution}
        Some more text
        \end{solution}
        Example 1. Some text
                                                                                         Solution 1. Some more text
refname=\langle refname \rangle or \{\langle singular\ name \rangle, \langle plural\ name \rangle\}
                                                                   (initially \langle display \ name \rangle)
    If a single string, then the name used by hyperref's \autoref, cleveref's \cref, and
    zref-clever's \zcref. If two strings separated by a comma, then the second string is
    the plural form used by \cref.
Refname=\langle ref \ name \rangle or \{\langle singular \ name \rangle, \langle plural \ name \rangle\}
                                                                   (initially \langle display \ name \rangle)
    Same as refname but for \Autoref, \Cref, and \zcref with any of its capitalizing
    options. Note that \Autoref is defined by keytheorems, but requires hyperref to
    work. As with \autoref, there is also a starred version \Autoref* that suppresses
```

(initially unset)

 $postfoothook = \langle code \rangle$

the hyperlink.

```
% preamble
\newkeytheorem{prop}[
 name=Proposition,
  refname={proposition, propositions},
  Refname={Proposition, Propositions}
 ]
% document
\begin{prop}[label=abc]
Some text
\end{prop}
\begin{prop}[label=def]
Some more text
\end{prop}
\begin{theorem}
Consider \zcref{abc,def}. \Autoref{abc} \dots
\end{theorem}
Proposition 1. Some text
Proposition 2. Some more text
Theorem 9. Consider propositions 1 and 2. Proposition 1 ...
```

The cleveref^{-CTAN} package has not been updated since 2018 and contains several incompatibilities with the LATEX kernel. These are often patched by the LATEX team, but further incompatibilities are likely to arise with each future update. For this reason, I recommend moving to zref-clever CTAN. It offers all the same features as cleveref and is actively maintained.

3.3 Keys added by keytheorems

```
leftmargin=\langle length \rangle
rightmargin=\langle length \rangle
```

Sets the left (respectively, right) margin of the theorem relative to the text width. This sets the theorem apart from the text, similar to a block quote. The code was adapted from Enrico Gregorio's TeX Stack Exchange answers:

- How to change margins in enunciation (theorem-like environment)?
- A theoremstyle with complete indentation using amsthm

```
% preamble
\newcommand{\marginthmtext}{%
We need some text to show off theorems with margins. }
\newkeytheorem{quotethm}[
   name=Quote Theorem,
   leftmargin=1cm, rightmargin=1cm]
\newkeytheorem{indentedthm}[name=Indented Theorem, leftmargin=1cm]
% document
\marginthmtext\marginthmtext\marginthmtext
\begin{quotethm}
```

```
\marginthmtext\marginthmtext\marginthmtext
\end{quotethm}
\marginthmtext\marginthmtext
\begin{indentedthm}
\marginthmtext\marginthmtext\marginthmtext
\end{indentedthm}
```

We need some text to show off theorems with margins. We need some text to show off theorems with margins. We need some text to show off theorems with margins.

Quote Theorem 1. We need some text to show off theorems with margins. We need some text to show off theorems with margins. We need some text to show off theorems with margins.

We need some text to show off theorems with margins. We need some text to show off theorems with margins. We need some text to show off theorems with margins.

Indented Theorem 1. We need some text to show off theorems with margins. We need some text to show off theorems with margins. We need some text to show off theorems with margins.

```
tcolorbox = \{\langle tcolorbox \ options \rangle\}
```

(initially unset)

This key specifies that the theorem be placed inside a toolorbox environment with $\langle options \rangle$. The theorem head is typeset as a toolorbox title; to avoid this see tcolorbox-no-titlebar $^{-P.12}$.

```
% preamble
\tcbset{
 defstyle/.style={
   arc=0mm.
    colback=blue!5!white,
    colframe=blue!75!black
    },
\newkeytheorem{corollary}[tcolorbox]
\newkeytheorem{definition}[style=definition, tcolorbox={defstyle}]
% document
\begin{corollary}
Some text
\end{corollary}
\begin{definition}[A nice definition]
Some more text
\end{definition}
```

Corollary 1.

Some text

Definition 1 (A nice definition).

Some more text

```
tcolorbox-no-titlebar=\{\langle tcolorbox\ options \rangle\}
```

(initially unset)

Same usage as $tcolorbox^{\rightarrow P.11}$ but the theorem head is typeset as usual, not as a tcolorbox title.

```
% preamble
\newkeytheorem{boxcor}[
  tcolorbox-no-titlebar={colback=red!10},
  name=Corollary, sibling=corollary
  ]
% document
\begin{boxcor}
Some text
\end{boxcor}
```

Corollary 2. Some text

tcolorbox offers its own comprehensive theorems library. If all of your theorems are to be tcolorboxes, I highly recommend using it instead of this package! However, if only some of your theorems will use a tcolorbox, you may want to replicate the styles of \NewTcbTheorem. Here is an example that emulates tcolorbox's standard theorem style.

```
% preamble
\tcbset{
  thmstyle/.style={
    colback=green!5,
    colframe=green!35!black},
\newkeytheoremstyle{tcb-standard}{
  tcolorbox=thmstyle,
  headpunct={},
  notebraces={}{},
  noteseparator={: },
  notefont=\bfseries,
  bodyfont=\normalfont,
\newkeytheorem{mytheo}[
  name=My Theorem,
  style=tcb-standard]
% document
\begin{mytheo} [This is my title]
Some theorem text
\end{mytheo}
```

My Theorem 1: This is my title

Some theorem text

Theorem styles

 $\newkeytheoremstyle\{\langle name \rangle\}\{\langle options \rangle\}\$

This is keytheorems' version of thmtools' \declaretheoremstyle. Since it makes little sense to define a style with no keys, we've made the \(options \) argument mandatory. Note that unlike amsthm's \newtheoremstyle, this command will error if a style has already been defined. To overwrite an existing style, there is the analogous \renewkeytheoremstyle. For completeness, there are also \providekeytheoremstyle and \declarekeytheoremstyle.

The defined style can be used with either the style P.8 key or the traditional \theoremstyle.

For the AMS classes amsart, amsbook, and amsproc, as well as the amsart-based acmart and aomart, the initial key values are slightly different than what's below in order to match those class's defaults. See subsection 8.2 for details.

Keys also defined in thmtools 4.1

The following keys have the same meaning and syntax as the corresponding thmtools keys. In addition to the list below, most of the keys available to \newkeytheorem \, P.3 can be used in \newkeytheoremstyle.

bodyfont=\(font declarations \)

(initially \itshape)

break

(initially unset)

Do not use this with the postheadspace P. 14 key.

 $headfont = \langle font \ declarations \rangle$

(initially \bfseries)

headformat=margin|swapnumber| $\langle code\ using\ \backslash NAME,\ \backslash NUMBER,\ and\ \backslash NOTE\rangle$

Alias headstyle. Within $\langle code \rangle$, the commands \NAME, \NUMBER, and \NOTE correspond to the formatted parts of the theorem head.

In headformat, you may also use the traditional amsthm commands \thmname. \thmnumber, and \thmnote, where #1 is the theorem name, #2 the number, and #3 the note. keytheorems expands the head spec inside \text_expand:n so for these commands to work properly, the package adds them to \l_text_expand_exclude_tl. Note also that if you use these lower-level commands, the style keys notebraces P.14, notefont P.14, noteseparator P.14, and numberfont P.14 will have no effect (of course, you can manually control these things inside the commands' arguments).

 $headindent = \langle length \rangle$

(initially Opt)

With $\mathsf{tcolorbox}^{\to P.11}$ and $\mathsf{tcolorbox}$ -no-titlebar $^{\to P.12}$, the spaceabove and spacebelow keys are internally passed to $\mathsf{tcolorbox}$'s before skip and after skip. When no explicit spaceabove or spacebelow values are given, $\mathsf{tcolorbox}$ defaults are used instead of topsep .

4.2 Keys added by keytheorems

```
inherit-style=(style name) (initially unset)
```

Inherit the keys of any style declared with $\newkeytheoremstyle^{\rightarrow P.13}$. Additionally, the three styles predefined by amsthm are possible values: plain, definition, and remark.

```
noteseparator = \langle code \rangle (initially _{oldsymbol{\perp}})
```

The code inserted before the note, and printed only if there is a note. This is executed *before* the font commands set by notefont take effect.

```
numberfont = \langle font \ declarations \rangle  (initially)
```

For almost all theorem styles, it is recommended that you do not change this setting.

5 Restating theorems

When a theorem is given the $\mathtt{store}^{\to P.5}$ key, the contents of the theorem are saved and written to a .thlist file. At the start of the next run, this file is input at the beginning of the document and allows you to retrieve the stored theorems at any point, before or after the original theorem.

```
\gray \gra
```

Retrieves the theorem given the key $store=\langle tag \rangle$ or $store*=\langle tag \rangle$. An optional $\langle property \rangle$ can be given to retrieve only the corresponding part of the theorem. Currently only the property body is implemented, which retrieves the (unformatted) body of the theorem.

```
\getkeytheorem{mytag}
\begin{example} [store=mytag]
Fascinating example.
\end{example}
```

```
\getkeytheorem[body] \{mytag\}

Example 2. Fascinating example.

Example 2. Fascinating example.
```

Executes $\langle true\ code \rangle$ if being retrieved with \getkeytheorem^{-P.14} and $\langle false\ code \rangle$ if in the original theorem. This is reversed if store* is used.

```
\begin{example} [store=hmm]
I am the
\IfRestatingTF{restated}{original}
example!
\end{example}
\getkeytheorem{hmm}

Example 3. I am the original example!

Example 3. I am the restated example!
```

6 Listing theorems

 $\label{listofkeytheorems} [\langle options \rangle]$

Similar to \listoffigures or \listoftables but for theorems. For memoir and the AMS classes, keytheorems tries to copy the formatting of these commands as defined by the class. For other classes, manual adjustments to numwidth $^{-P.17}$ and indent $^{-P.17}$ may be necessary.

 $\keytheoremlistset{\langle options \rangle}$

```
      List of Theorems

      1 Theorem
      3

      2 Theorem (some heading)
      4

      3 Theorem (another heading)
      4

      4 Theorem
      4

      4* Theorem
      4

      4 Theorem
      4

      4 Theorem
      5

      5 Theorem
      5
```

6	Lemma
7	Theorem (ORIGINAL)
1	Observation
2	Observation
1	Some Name
	Theorem
3.1	Conjecture
8	Lemma
1	Remark
1	Test
1	Example
1	Solution
1	Proposition
2	Proposition
9	Theorem
1	Quote Theorem
1	Indented Theorem
1	Corollary
1	Definition (A nice definition)
2	Corollary
1	My Theorem (This is my title)
2	Example
3	Example
	•

```
(initially unset)
\verb"ignore={$\langle comma\text{-}list \ of \ env \ names\rangle$} \}
ignoreall
                                                                                                      (initially unset)
```

```
\verb|\listofkeytheorems[ignoreall,show=theorem]| \\
\listofkeytheorems[
  ignoreall, show=conjecture,
  title=List of Conjectures
```

List of Theorems

1	Theorem	3
2	Theorem (some heading)	4
3	Theorem (another heading)	4
4	Theorem	4
4*	Theorem	4
4	Theorem	4
4	Theorem (continuing from p. 4)	5
5	Theorem	5
7	Theorem (ORIGINAL)	6
9	Theorem	9

List of Conjectures

 $\verb"numwidth= \langle length \rangle$

(initially 2.3em)

For the AMS classes, this is initially 1.5pc.

onlynamed= $\{\langle comma\mbox{-}list\ of\ env\ names\rangle\}$

(initially unset)

 $show=\{\langle comma-list \ of \ env \ names \rangle\}$

(initially all theorems)

(initially set)

swapnumber=true|false

(initially false)

 $title=\langle text \rangle$

showall

(initially \GetTranslation{keythms_listof_title})

Defaults to "List of Theorems" if English or an unknown language is used. Currently several European languages have (likely inaccurate!) translations. A translation can be added with a GitHub pull request or manually with

 $\label{lem:listof_title} $$ \operatorname{Translation}_{\langle lang \rangle} {\text{keythms_listof_title}}_{\langle text \rangle}. $$$

6.2 Keys added by keytheorems

```
format-code=\(\code \) with #1, #2, and #3\\
```

(initially \numberline{#2}#1#3)

Allows full control over the format for list entries. The theorem name is #1, the number is #2, and the (formatted) note is #3. The note formatting is still controlled by note-code^{-, P. 18}.

```
indent = \langle length \rangle
```

(initially 1.5em)

Sets the left indent of items in the list of theorems. For memoir and the AMS classes, the indent is initially Opt. It is not recommended to change this unless your class has different defaults not already covered.

```
no-chapter-skip=true|false
```

(initially false)

By default a small vertical space is inserted between each chapter's chunk of theorems. Setting this key to true removes this space.

```
chapter-skip-length=\langle length \rangle
```

(initially 10pt)

Controls the amount of space inserted between chunks.

```
no-continues=true|false
```

(initially false)

Suppresses the printing of theorems given the continues $^{\rightarrow P.5}$ key in the list of theorems.

```
no-title=true|false
```

(initially false)

Suppresses the title of the list of theorems. Useful for custom ordering of the list.

```
\keytheoremlistset{ignoreall}
\listofkeytheorems[show=example]
\listofkeytheorems[show=solution, no-title]
```

1 Example 9 2 Example 14 3 Example 15 1 Solution 9

no-toc=true|false

(initially false)

With the standard classes, lists of figures/tables are not added to the table of contents by default. The same is true for \listofkeytheorems, and with those classes this key does nothing. However some classes, notably memoir and the AMS classes, do add lists to the table of contents. With these classes, this key suppresses the addition of the list of theorems to the table of contents.

```
note-code=\langle code \ with \ #1 \rangle
```

(initially { (#1)})

Formats the optional note in the list of theorems.

```
onlynumbered=\{\langle comma-list \ of \ env \ names \rangle\}
```

(initially unset)

Similar to onlynamed $^{-P.17}$, but lists only those theorems which are numbered. This is useful if you'd like to exclude things like unnumbered definitions and remarks from the list of theorems.

print-body

(initially unset)

Instead of listing the theorem headings, the theorems are restated with their body text. Not very useful without the store-all^{¬P.3} load-time option.

 $seq=\langle name \rangle$

(initially unset)

Used to list only the theorems added to the custom sequence $\langle name \rangle$ with the $\text{seq}^{\to P.7}$ theorem key. This is the only way to fully customize which theorems appear in the list of theorems. Unlike with $\text{show}^{\to P.17}$, you do not need to use $\text{ignoreall}^{\to P.16}$ to prevent theorems not in $\langle name \rangle$ from being printed.

```
title-code=(code with #1)
```

(initially \section*{#1})

If \chapter is defined, then initially this is instead \chapter*{#1}. This key has no effect if used with an AMS class because these classes hard-code the section heading into \@starttoc.

6.3 Adding code to list of theorems

There are analogous commands to **\addcontentsline** and **\addtocontents** for adding entries or arbitrary code to the list of theorems.

!

You *must* use these commands rather than the aforementioned because the .thlist file is also used to define restated theorems and cannot contain unexpected code.

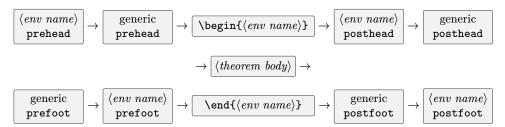
\addtheoremcontentsline $\{\langle level \rangle\}\{\langle text \rangle\}$

 $\addtotheoremcontents{\langle code \rangle}$

7 Theorem hooks

```
\addtotheoremhook[\langle env\ name \rangle] \{\langle hook\ name \rangle\} \{\langle code \rangle\}
```

The $\langle hook \ name \rangle$ can be prehead, posthead, prefoot, postfoot, or restated. If no $\langle env \ name \rangle$ is given, the $\langle code \rangle$ is added to the "generic" hook, i.e. applied to all theorems. As in thmtools, the order of hooks is as follows:



The restated hook is applied at the start of theorems retrieved with the command \getkeytheorem, after the prehead hook. This can be useful for disabling commands such as \footnote in the restated theorems, e.g.

```
\addtotheoremhook{restated}{\renewcommand\footnote[2][]{}}
```

By default, keytheorems disables the \label and \RecordProperties commands in restated theorems.

In thm tools, the prefoot and postfoot hooks always prepend code, i.e. the code

```
\label{eq:lambda} $$ \addtotheorempostfoothook{A} $$ \addtotheorempostfoothook{B} $$
```

results in BA after the theorem. With keytheorems, code is added in the order declared, meaning

results in AB after the theorem. This is the behavior of the LATEX kernel hooks that keytheorems uses under the hood.

Code added using the hook keys $preheadhook^{\rightarrow P.8}$, etc. is outermost, meaning executed first in prehead and posthead and last in prefoot and postfoot.

8 Miscellaneous notes

8.1 beamer support

The package contains some *highly experimental* code to support theorems with beamer, including overlays. Most style keys are disabled by the default beamer theorem template. More become functional by setting

```
\setbeamertemplate{theorems}[ams style]
```

in the preamble. Alternatively, you have full control of theorems by setting the class option noamsthm.

Note that by default beamer defines a set of theorems when the class is loaded. These can be overwritten with $\mbox{renewkeytheorem}^{-P.3}$ or disabled entirely with the notheorems class option.

Due to complications with overlays, writing contents of theorems to the thlist file is disabled. This means theorems can only be restated *after* their original statement. Furthermore, $\$ is disabled and a warning issued if used.

User feedback is necessary to make this code fully compatible. Please report issues on the Github page!

8.2 Support for other classes

As mentioned in section 4, the initial style key values set by keytheorems are adjusted for the AMS classes amsart, amsbook, and amsproc, the amsart-based acmart and aomart, and jlreq. You can find the exact changed values in the support files $keythms-\langle class \rangle$ -support.tex.

These class support files also contain code to adapt to class' formatting of lists-of as mentioned in section 6; changes are made for the AMS classes, memoir, IEEEtran, and ilreq.

8.3 Support for font packages

Some font packages, all by Michael Sharpe, offer a theoremfont option that redefines the plain style body font to have italic text with upright figures, punctuation, and delimiters. keytheorems detects this option and sets its initial style values accordingly. The supported packages are baskervillef, cochineal, libertinust1math, newpxtext, newtxtext, scholax, and XCharter.

8.4 Support for tagged PDF

The LaTeX team has been working hard to support the creation of tagged PDFs (see https://latex3.github.io/tagging-project/). The current dev formats make amsthm compatible with the kernel tagging code. Most of keytheorems is supported too, and anything that doesn't work should be reported. Explicitly not supported are the tcolorbox^{P.11} and tcolorbox-no-titlebar^{P.12} keys.

To produce a tagged PDF, add \DocumentMetadata in the first line of your document (additional instructions are found on the Tagging Project website). An example invocation might look like

```
\DocumentMetadata
{
   lang=en-US,
   pdfversion=2.0,
   pdfstandard=ua-2,
   testphase={phase-III,math,table,title,firstaid}
}
```

At a minimum, the testphase modules phase-III and firstaid are required. The GitHub tests folder contains an example of a tagged PDF using keytheorems: tagged-keytheorems-amsthmtest.tex.

8.5 Public coding interfaces

```
\l_keythms_thmuse_envname_tl
```

Inside theorem environments and in all theorem hooks, you have access to the theorem's environment and counter name in this token list variable.

keytheorems/allthms/ $\langle hook\ name \rangle$ keytheorems/ $\langle envname \rangle$ / $\langle hook\ name \rangle$

These are the "real" names for the hooks described in section 7. They can be useful with \AddToHookNext or the kernel's label mechanism for hooks.

9 Further examples

More examples will be added soon – rather, eventually... For now, you can find a keytheorems adaptation of amsthm's classic file thmtest.tex in the Github tests folder: keytheorems-amsthmtest.tex.

\mathbf{Index}

\addtheoremcontentsline, 18	\IfRestatingT, 15
\addtotheoremcontents, 18	\IfRestatingTF, 15
\addtotheoremhook, 19	ignore key, 16
auto-translate key, 2	ignoreall key, 16
\Autoref, 9	indent key, 17
\Autoref*, 9	inherit-style key, 14
(Mutorer, o	immerro boyre key, rr
bodyfont key, 13	Keys
break key, 13	auto-translate, 2
	bodyfont, 13
chapter-skip-length key, 17	break, 13
Commands	chapter-skip-length, 17
\addtheoremcontentsline, 18	continues, 5
\addtotheoremcontents, 18	continues-code, 3
\addtotheoremhook, 19	format-code, 17
\Autoref, 9	headfont, 13
\Autoref*, 9	headformat, 13
\declarekeytheorem, 3	headindent, 13
\declarekeytheoremstyle, 13	,
\getkeytheorem, 14	heading, 7
\IfRestatingF, 15	headpunct, 14
\IfRestatingT, 15	headstyle, 13
\IfRestatingTF, 15	ignore, 16
\keytheoremlistset, 15	ignoreall, 16
\keytheoremset, 2	indent, 17
,	inherit-style, 14
\l_keythms_thmuse_envname_tl, 20	label, 4
\listofkeytheorems, 15	leftmargin, 10
\NAME, 13	listhack, 6
\newkeytheorem, 3	manual-num, 4
\newkeytheoremstyle, 13	$\mathtt{name},4,7$
\NOTE, 13	no-chapter-skip, 17
\NUMBER, 13	no-continues, 17
\providekeytheorem, 3	no-title, 17
\providekeytheoremstyle, 13	no-toc, 18
\renewkeytheorem, 3	$\mathtt{note},4$
\renewkeytheoremstyle, 13	$\mathtt{note-code},18$
continues key, 5	${ t notebraces},14$
continues-code key, 3	$\mathtt{notefont},14$
\declarekeytheorem, 3	${\tt noteseparator},14$
,	$\mathtt{numbered},\ 7$
\declarekeytheoremstyle, 13	${\tt numberfont},14$
definition value, 8, 14	${\tt numberlike}, 8$
format-code key, 17	${\tt numberwithin}, 8$
Tormat code key, 17	${\tt numwidth},17$
\getkeytheorem, 14	$\verb"onlynamed", 17"$
(800110) 011001 0111, 111	onlynumbered, 18
headfont key, 13	$\mathtt{overload},2$
headformat key, 13	$\mathtt{parent}, 8$
headindent key, 13	${\tt postfoothook}, 9$
heading key, 7	postheadhook, 8
headpunct key, 14	postheadspace, 14
headstyle key, 13	prefoothook, 8
	preheadhook, 8
\IfRestatingF, 15	print-body, 18
3 /	- • /

```
numberlike key, 8
         qed, 9
         qed-symbol, 3
                                                                                                        numberwithin key, 8
         Refname, 9
                                                                                                        numwidth key, 17
         refname, 9
                                                                                                        onlynamed key, 17
         restate, 5
                                                                                                        onlynumbered key, 18
         {\tt restate-counters},\,3
                                                                                                        overload key, 2
         restate-keys, 6
         {\tt rightmargin},\,10
                                                                                                        parent key, 8
         seq, 7, 18
                                                                                                        plain value, 8, 14
         sharenumber, 8
                                                                                                        postfoothook key, 9
         {\tt short-name},\,4
                                                                                                        postheadhook key, 8
         {\tt short-note},\,4
                                                                                                        postheadspace key, 14
         show, 17
                                                                                                        prefoothook key, 8
         showall, 17
                                                                                                        preheadhook key, 8
         sibling, 8
                                                                                                        print-body key, 18
         spaceabove, 14
                                                                                                        \providekeytheorem, 3
         spacebelow, 14
                                                                                                        \verb|\providekeytheoremstyle|, 13|
         store, 5
         store-all, 3
                                                                                                        qed key, 9
         store-sets-label, 3
                                                                                                        qed-symbol key, 3
         style, 8
         swapnumber, 17
                                                                                                        Refname key, 9
         tcolorbox, 11
                                                                                                        refname key, 9
         tcolorbox-no-titlebar, 12
                                                                                                        remark value, 8, 14
         thmtools-compat, 2
                                                                                                        \renewkeytheorem, 3
         title, 7, 17
                                                                                                        \renewkeytheoremstyle, 13
         title-code, 18
                                                                                                        restate key, 5
         within, 8
                                                                                                        restate-counters key, 3
\key theorem list set, 15
                                                                                                        restate-keys key, 6
\keytheoremset, 2
                                                                                                        rightmargin key, 10
\verb|\label{locality} $$ \label{locality} $$ \l
                                                                                                        seq key, 7, 18
label key, 4
                                                                                                        sharenumber key, 8
leftmargin key, 10
                                                                                                        short-name key, 4
listhack key, 6
                                                                                                        short-note key, 4
\label{listofkeytheorems}, 15
                                                                                                        show key, 17
                                                                                                        showall key, 17
manual-num key, 4
                                                                                                        sibling key, 8
margin value, 13
                                                                                                        spaceabove key, 14
                                                                                                        spacebelow key, 14
\NAME, 13
                                                                                                        store key, 5
name key, 4, 7
                                                                                                        store-all key, 3
\newkeytheorem, 3
                                                                                                        store-sets-label key, 3
\newkeytheoremstyle, 13
                                                                                                        style key, 8
no-chapter-skip key, 17
                                                                                                        swapnumber key, 17
no-continues key, 17
                                                                                                        swapnumber value, 13
no-title key, 17
no-toc key, 18
                                                                                                        tcolorbox key, 11
\NOTE, 13
                                                                                                        tcolorbox-no-titlebar key, 12
note key, 4
                                                                                                        thmtools-compat key, 2
note-code key, 18
                                                                                                        title key, 7, 17
notebraces key, 14
                                                                                                        title-code key, 18
notefont key, 14
noteseparator key, 14
                                                                                                        unless-unique value, 7
\NUMBER, 13
numbered key, 7
                                                                                                        Values
numberfont key, 14
                                                                                                                  definition, 8, 14
```

```
margin, 13
plain, 8, 14
remark, 8, 14
swapnumber, 13
unless-unique, 7
within key, 8
```